APD Photodetector 2 GHz



MARP-A30A Rev. V1A

Features

- APD Photodetector
- High Efficiency
- Large Detecting Area, Ø20 µm
- Compact Package with Single-mode Fiber

Applications

- OTDR Systems
- Optical Test Instruments
- Quantum Communications



Description

The MARP-A30A is an avalanche photodiode (APD) that is fiber-coupled to maximum response. The product is optimized for Optical Time-Domain Reflectometry systems. The APD photodiode is usable from 950 - 1650 nm and is fiber coupled with single-mode fiber. The pigtailed package is hermetic and is available with a flange for easy assembly. TO-can and chip-on-carrier configurations are also available.

Specifications: Wavelength Range = 900 - 1650 nm

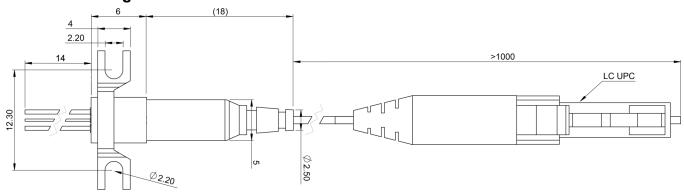
Parameter	Test Conditions	Units	Min.	Тур.	Max.
Bandwidth	-3 dB electrical	GHz	_	2	_
Low Frequency Cutoff	_	kHz	DC	_	_
Breakdown Voltage Temperature Coefficient	-40°C to 85°C	mV/°C		30	_
Responsivity	1310/1550 nm (M=1)	A/W	0.8	0.9	_
Maximum Gain	_		50	_	_
Dark Current	M=50, 25°C	nA	_	20	_
Noise Floor	M=50, 55°C	pA/√Hz	_	1	_
Optical Return Loss	1310/1550 nm, single-mode	dB	_	-30	_
APD Breakdown Voltage	100 μΑ	V	_	45	_

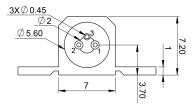
ADVANCE: Data Sheets contain information regarding a product MACOM is considering for development. Performance is based on target specifications, simulated results, and/or prototype measurements. Commitment to develop is not guaranteed.



MARP-A30A Rev. V1A

Module Drawing





Pin Configuration

2

Pin	Description	
1	Anode (negative)	
2	Cathode (positive)	
3	Ground	

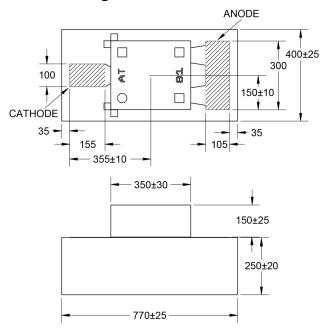
Mechanical Specifications- Pigtail

Parameter	Test Conditions
Package Style	3-pin TO-56
Fiber Type	9 μm, single-mode
Fiber Connector	LC
Fiber Length	>1m

Mechanical Specifications- TO-can

Parameter	Test Conditions		
Package Style	3-pin TO-56		
Lens Type	Flat		
Package Seal	Hermetic, seam-sealed		

CoC Drawing



Mechanical Specifications-CoC

Parameter	Test Conditions		
Active Area	20 μm		
Carrier Width	400 μm		
Carrier Length	770 μm		

ADVANCE: Data Sheets contain information regarding a product MACOM is considering for development. Performance is based on target specifications, simulated results, and/or prototype measurements. Commitment to develop is not guaranteed.

MACOM Technology Solutions Inc. (MACOM) and its affiliates reserve the right to make changes to the product(s) or information contained herein without notice.

APD Photodetector 2 GHz



MARP-A30A Rev. V1A

Absolute Maximum Ratings¹

Parameter	Test Conditions	Units	Min.	Тур.	Max.
Storage Temperature	_	°C	-40	_	+85
Operation Temperature	_	°C	-5	_	+75
Relative Humidity	Non-condensing	%	0	_	85
Photodiode Supply Voltage	_	V	0	_	V_{BR}
Photodiode Reverse Current	Average	μА	_	_	250
Optical Input Power	CW, Average	dBm	_	_	-6

^{1.} Exposure to absolute maximum ratings for extended periods of time can adversely affect device reliability or cause permanent damage.

Power Up / Operating Sequence

- 1. Power the photodiode
- 2. Apply optical sign to fiber
- 3. Reverse the sequence for powering down

The photodiode supply voltage of the product must be present (at levels within specified operating ranges) prior to application of optical input power to the receiver to prevent possible surge currents that may damage the device.

Handling Procedures

Please observe the following precautions to avoid damage:

Static Sensitivity

These electronic devices are sensitive to electrostatic discharge (ESD) and can be damaged by static electricity. Proper ESD control techniques should be used when handling these HBM class 0 devices.

Ordering Information

Part Number	Description		
MARP-A30A-01-P	Photodetector, APD, low noise, LC		
MARP-A30A-TO-01-P	Photodetector, APD, low noise, TO		
MARP-A30A-PD-01-P	Photodetector, APD, low noise, CoC		

APD Photodetector 2 GHz



MARP-A30A Rev. V1A

MACOM Technology Solutions Inc. ("MACOM"). All rights reserved.

These materials are provided in connection with MACOM's products as a service to its customers and may be used for informational purposes only. Except as provided in its Terms and Conditions of Sale or any separate agreement, MACOM assumes no liability or responsibility whatsoever, including for (i) errors or omissions in these materials; (ii) failure to update these materials; or (iii) conflicts or incompatibilities arising from future changes to specifications and product descriptions, which MACOM may make at any time, without notice. These materials grant no license, express or implied, to any intellectual property rights.

THESE MATERIALS ARE PROVIDED "AS IS" WITH NO WARRANTY OR LIABILITY, EXPRESS OR IMPLIED, RELATING TO SALE AND/OR USE OF MACOM PRODUCTS INCLUDING FITNESS FOR A PARTICULAR PURPOSE, MERCHANTABILITY, INFRINGEMENT OF INTELLECTUAL PROPERTY RIGHT, ACCURACY OR COMPLETENESS, OR SPECIAL, INDIRECT, INCIDENTAL, OR CONSEQUENTIAL DAMAGES WHICH MAY RESULT FROM USE OF THESE MATERIALS.

MACOM products are not intended for use in medical, lifesaving or life sustaining applications. MACOM customers using or selling MACOM products for use in such applications do so at their own risk and agree to fully indemnify MACOM for any damages resulting from such improper use or sale.

ADVANCE: Data Sheets contain information regarding a product MACOM is considering for development. Performance is based on target specifications, simulated results, and/or prototype measurements. Commitment to develop is not guaranteed.

MACOM Technology Solutions Inc. (MACOM) and its affiliates reserve the right to make changes to the product(s) or information contained herein without notice.